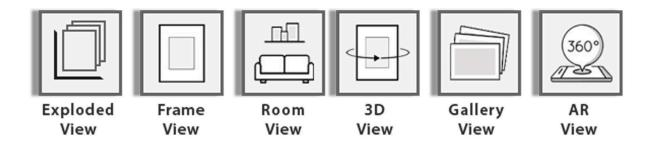
LIVEARf Layouts

Welcome to LIVEARf. LIVEARf provides a Single-Page eCommerce—virtual Framing Experience with various layouts to suit your business model. Explore the available layouts below to choose your preferred one.

SI. No	Layout Types		Description
1	Frame(s) Count based Grouping	Suggested based on Frames Count	
	Simple Frame Layout	1 - 20	
	Frame Group Layout	20 - 400	
	Frame Overlay Layout	400+ (Unlimited)	
2	Image Upload-focused Layouts		
	CTA - Call To Action - Layout		
	CTA - Call To Action plus Assorted Artworks Layout		
3	All In One Art Product Page		
	Assorted Artworks Layout		
4	Specialized Layouts		
	Split Panel / Triptych Layout		
	Collage Frames Layout		
	Multi Images Upload - Frame(s) Layout		
	Workflow Layout		
5	Complete Custom Layouts		
	Special for your Use Layout		



Frame(s) Count based Grouping

Standard Frame Layout

This layout is suitable for sellers with limited frames. The buyer can see all the available frames in the product page. The user can directly choose the Frame Style, Mat Size, Mat Color etc. Buyers can view the virtual image on the left after selecting their preferred options



Implemented Customers	
Historic Pictoric	UpState NewYork, USA
Replicarte Brazil	Brazil
<u>The Sentinel Of Zion Zion National Park – Curt Rosner Photography</u>	Midwest USA - Wildlife / Natural Photographer

Frame Group Layout

This layout is suitable for sellers who sell a large number of frames. Within this frame group layout, the available finishes and colors specifically for that style will be highlighted for selection upon selecting a frame style.

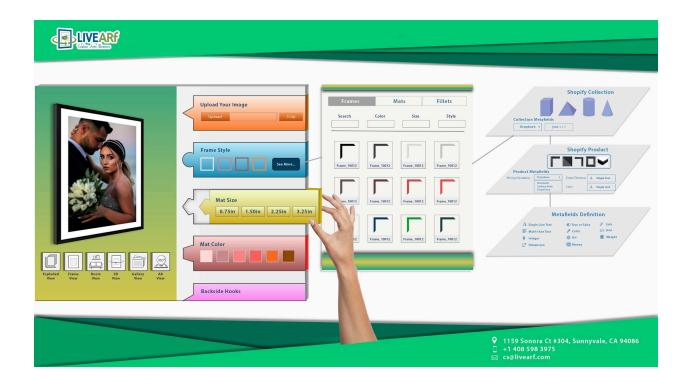
After choosing the desired options, the buyer can view the virtual image on the left.



Implemented Customers	
Frame Group – Fotorecord	Italy, Europe with Multi Language Translation Configured
Start framing – FrameHive	South Africa Customer

Frame Overlay Layout

This layout is also suitable for sellers who sell a large number of frames. Upon selecting "See more" under Frame Style, an overlay option box opens to show all the available frames. A search box allows the buyer to search by SKU or any unique number, filtered by color, size and style options. Buyers can find products by entering the unique number in the search box. Alternatively, buyers can refine their search by selecting specific Color, Style and/or Size using the provided filters. After choosing the desired options, the buyer can view the virtual image on the left.

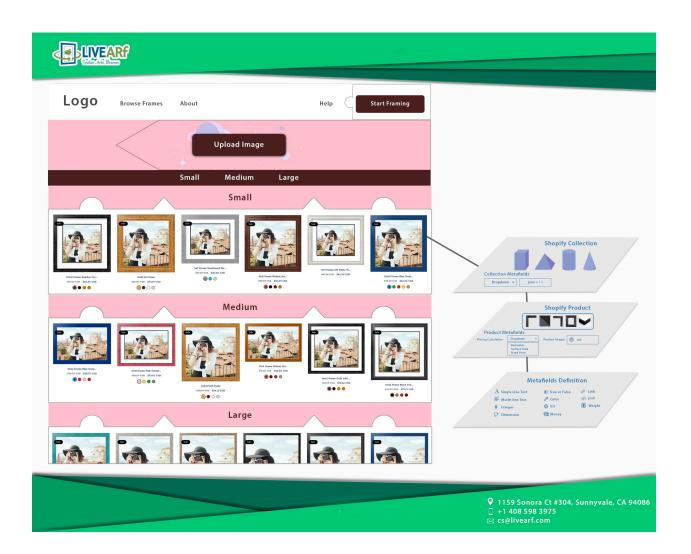


Implemented Customers	
Implemented editioniers	

Image Upload-focused Layouts

Call to Action - Image upload layout

In this layout, buyers can upload the custom image in one click and it will be virtually displayed in all the available frame collections. When any of the frame is clicked, the buyer will be taken to the respective product page.

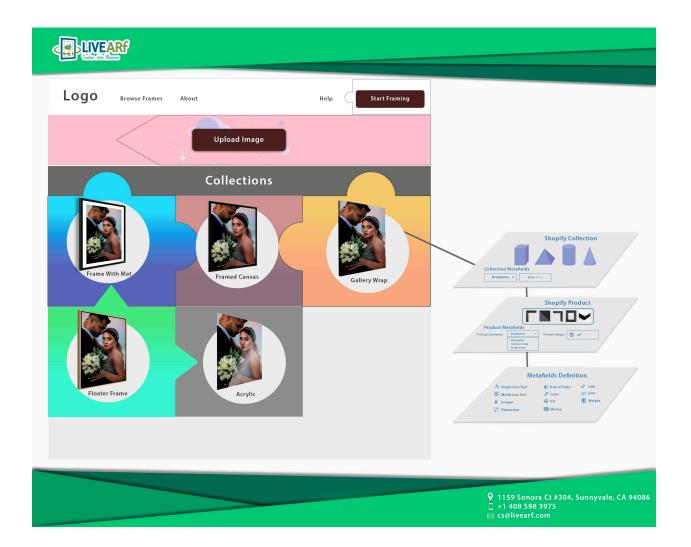


Implemented Customers	
FramePix Custom Framing	Connecticut, USA

Assorted Artwork Plus CTA

This layout allows the buyer to upload an image at one click in the homepage and it will be virtually displayed in all the available assorted collections. When any of the assorted collection is clicked, the buyer will be taken to the respective product page.

The below image shows the uploaded image in different collections namely Framed with Mat, Framed Canvas, Gallery Wrap, Floater Frame & Acrylic. The image will showcase the realistic look in the corresponding collections.



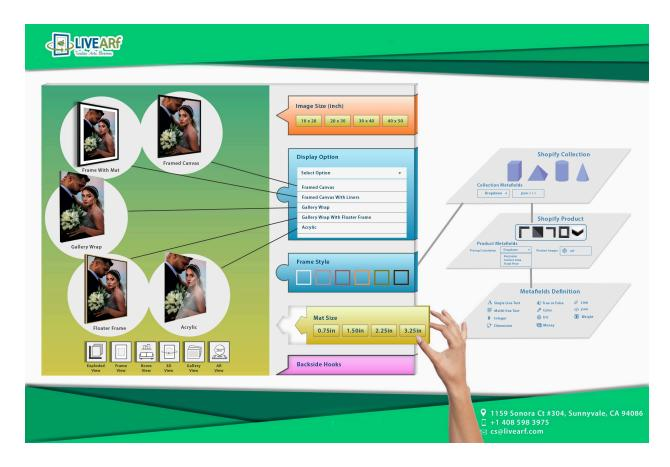
Implemented Customers	
FrameLab Studio	New York City

All In One Art Product Page

Assorted Artworks Layout

In this layout the buyer can choose the type of Display option in the Product page. The virtual framing will be displayed on the left side based on the selected option namely Framed Canvas, Frame Canvas with Liners, Gallery Wrap, Gallery Wrap with Floater Frame, Acrylic.

This below image shows the sample images of the corresponding Display Option.



Implemented Customers	
https://andydyson.net/products	Midwest USA - Wildlife Natural Photographer

Implementation details

https://livearf.com/knowledge-base-pdf/